A Novel Multistart Hyper-heuristic Algorithm on the Grid for the Quadratic Assignment Problem

Tansel Dokeroglu¹*, Ahmet Cosar²

¹Computer Engineering Department, Turkish Aeronautical Association University, Ankara, TURKEY ²Computer Engineering Department, Middle East Technical University, Universities Street, Ankara, TURKEY

Abstract

Hyper-heuristics introduce novel approaches for solving challenging combinatorial optimization problems by operating over a set of low level (meta)-heuristics. This is achieved by an evolutionary selection mechanism that controls and combines the strengths of the low level (meta)-heuristics. In this study, we propose a high-performance MultiStart Hyper-heuristic algorithm (MSH-QAP) on the grid for the solution of the Quadratic Assignment Problem (QAP). MSH-QAP algorithm makes use of state-of-the-art (meta)-heuristics, Simulated Annealing (SA), Robust Tabu Search (RTS), Ant Colony Optimization (FAnt), and Breakout Local Search (BLS) that have been reported among the best performing algorithms for the solution of difficult QAP instances in standard benchmark libraries. In the first phase of the algorithm optimization layer that uses a self-adaptive parameter setting method for the given problem instance. In the second phase, if an optimal solution cannot be found, selected best performing (meta)-heuristic (with its finely adjusted parameter settings) is executed on the grid using parallel processing and performing several multistarts in order to increase the quality of the discovered solution. MSH-QAP algorithm is tested on 134 problem instances of the QAPLIB benchmark and is shown to be able to solve 122 of the instances exactly. The overall deviation for the problem instances is obtained as 0.013% on the average.

Keywords: Hyper-heuristics, assignment, simulated annealing, tabu search, ant colony, breakout local search

1. Introduction

The Quadratic Assignment Problem (QAP) is an NP-Hard combinatorial optimization problem introduced by Koopmans and Beckmann in 1957 to model the location selection problem of indivisible economic activities [1]. Although facility location is the most popular form of the QAP, traveling salesman, bin-packing, maximum clique, scheduling, the graph-partitioning problem, statistical data analysis, minimum-inbreeding seed orchard layout, signal processing, transportation systems, typewriter keyboard design, layout design, backboard wiring, and data allocation are among the possible applications of the QAP [2][3][4][5][6][7].

The QAP is the problem of assigning facilities to locations with a varying installation costs for each location. The objective of the problem is to find an allocation such that the total cost is of installation and transporting required amounts of materials between the facilities is minimized. The QAP can be formally modeled by using three $n \times n$ matrices, A, B, and C.

$$A = (a_{ik}) \tag{1}$$

where a_{ik} is the flow amount from facility *i* to facility *k*.

^{*}Corresponding author

Email address: tansel@ceng.metu.edu.tr (Tansel Dokeroglu¹*, Ahmet Cosar²)

Preprint submitted to Engineering Applications of Artificial Intelligence Journal

$$B = (b_{jl}) \tag{2}$$

where b_{il} is the distance (i.e, the transportation cost) from location *j* to location *l*.

$$C = (c_{ij}) \tag{3}$$

where c_{ij} is the cost of placing facility *i* at location *j*.

The Koopmans-Beckmann form of the QAP can be written as:

$$min_{\phi \in S_n} (\sum_{i=1}^n \sum_{k=1}^n a_{ik} b_{\phi(i)\phi(k)} + \sum_{i=1}^n c_{i\phi(i)})$$
(4)

where S_n is permutation of integers 1,2,..., n. Each term $a_{ik}b_{\phi(i)\phi(k)}$ is the transportation cost from facility i at location $\phi(i)$. Each term $c_{i\phi(i)}$ is the total cost for installing facility i, at location $\phi(i)$, plus the transportation costs to all other facilities k, installed at locations $\phi(1)$, $\phi(2)$,..., $\phi(n)$ (the range of the indexes i, j, k 1, is 1,...,n). The QAP (A, B) is an instance where A, B, and C are input matrices given with Equations 1,2,3. If there is no C term, we can write it as a QAP (A, B).

The QAP instances larger than size 35 cannot be solved with exact algorithms due to the computational limitations [8]. (Meta)-heuristic approaches produce high-quality solutions under these conditions with their high performances [9][10][11][12][13]. Genetic Algorithms (GA)[18], Simulated Annealing (SA) [19], Ant Colony Optimization [20][21], Tabu Search (TS) [22][23], and Breakout Local Search [16] are some of these well-known methods that have been successfully applied to the QAP.

In this study, we propose a novel two-phase high-performance Multistart Hyper-heuristic Algorithm (MSH-QAP) on the grid for the QAP. MSH-QAP makes use of an emerging approach, hyper-heuristics, a selection mechanism that controls and combines the strengths of several heuristics to find the best solution for an optimization problem [25]. Due to the No Free Lunch (NFL) theorem, heuristics do not demonstrate the same performances when the domain and/or the structure of the problem is changed [26]. We think that applying more than a single heuristic to the same problem with parallel computation is a good idea where most probably one of the proposed heuristics will have a better performance than the others. MSH-QAP algorithm uses the state-of-the-art (meta)-heuristics, SA, Robust Tabu Search (RTS), Fast Ant System (FAnt), and and Breakout Local Search (BLS) that have been reported among the best performing algorithms for large problem instances of the QAP [14][16]. MSH-QAP is a two phase algorithm. In the first phase of the algorithm, a GA layer selects the best heuristic and tunes the parameters of the selected heuristic adaptively while trying to find the best solution for the given QAP. If an optimal solution is not found in the first phase, then in the second phase, the selected best heuristic is run on several processors by applying a multistart technique. This phase of the algorithm behaves as a stagnation prevention mechanism and restarts the exploration of the search space from different starting points and attempts to further improve the quality of the solutions. MSH-QAP also benefits from the high performance capabilities of a parallel computing environment by running the time-consuming calculations of each heuristic on a different processor. It explores the search space and uses the delta calculation approach for the fitness evaluation of the neighbors, which is a very efficient way of reducing the computation time [12].

We can summarize the contributions of our study as follows. A novel parallel multistart hyper-heuristic algorithm is proposed for the intractable QAP. The proposed MSH-QAP algorithm significantly reduces the total execution time of the optimization while improving the solution quality of the problems. The reduction is obtained through parallel execution of the heuristics on the grid. State-of-the-art heuristics SA, RTA, FAnt, and BLS are used as low-level heuristics for the solution of the QAP. The MSH-QAP algorithm has an adaptive parameter setting mechanism for each heuristic with respect to the given problem instance. MSH-QAP algorithm obtains 122 of the benchmark problems optimally while producing only 0.013% deviation from the best known results for the remaining 12 problems.

In section 2, related studies for the state-of-the-art hyper-heuristic algorithms and the QAP are given. Our proposed algorithm, MSH-QAP, new genetic operators, the low-level heuristics SA, RTS, FAnt, and BLS that are used in the proposed algorithm are briefly explained in section 3. The setup of the experimental environment, obtained results, and comparison with state-of-the-art (meta)-heuristics are presented in section 4. Concluding remarks are provided in the last section.

2. Related Work

Several optimization problems have been reported to be successfully solved by using hyper-heuristics. In this section, we give information about the most important ones that are related with combinatorial optimization problems. We also give short information about Genetic Algorithms (GA) and the state-of-the-art QAP solution algorithms. Finally we make a comparison between the existing solutions and our proposed algorithm.

The term hyper-heuristic was first described as a technique to combine different artificial intelligence techniques for improving the performance of automated theorem proving systems in 1997 [24]. Contemporary use of hyper-heuristics involves a set of (meta)-heuristics that are used for solving NP-hard search problems. Heuristics are selected and adapted for each problem instance, automatically, by using a selection algorithm. By using hyper-heuristic techniques, general applicability of heuristic search methods is improved without requiring intervention by a human expert to adjust the parameters of employed search heuristics [25][32][33][45]. The hyper-heuristics differ from (meta)-heuristics by performing a search within the search space of heuristics, while (meta)-heuristics search within the space of problem solutions. Thus, a hyper-heuristic works by selecting the best search method or sequence of heuristics for a given problem instance [25][45].

Burke et al, report on two distinct timetabling and rostering problems using three randomly prepared sets of problem instances and investigate the performance of a tabu-search based hyper-heuristic [46]. This study uses reinforcement learning principles to come up with rules that will competitively evaluate and choose the most preferable heuristic. In order to prevent some heuristics from being chosen for a certain period a tabu list of heuristics is maintained. The work successfully shows that for various problem instances acceptable quality solutions can be obtained by using a tabu-search hyper-heuristic. Burke et al., propose a study of a simple generic hyper-heuristic on a set of constructive graph coloring heuristics for the timetabling problem. The proposed technique searches for permutations of exam and course timetabling heuristics combinations also making use of a tabu search approach [58].

The frequency assignment problem (FAP) in TD-SCDMA network of mobile communications industry is studied by Yang et al. [63]. The authors define six low-level heuristics (LLHs) search strategies based on the computation of interference, and then use genetic algorithm (GA) at a high-level to find the best combination sequence of LLH strategies to reduce interferences of the overall network. GA uses two-point crossover, uniform mutation, and Minimal Generation Gap (MGG) as the generation alternation model. This high level approach controls and combines the strengths of three well-known multi-objective evolutionary algorithms by utilizing them as the low level heuristics [61]. This study has some similarities with our approach in a sense that GA is also used in our proposed algorithm as a heuristic selection layer but the solved problems are different.

An investigation of a simple generic hyper-heuristic approach for a set of widely used constructive heuristics (graph coloring heuristics) in timetabling is proposed by Burke et al. [58]. In this study, a tabu search approach is employed to search for permutations of graph heuristics which are used for constructing timetables in exam and course timetabling problems. Beyaz et al., propose a set of novel hyper-heuristic algorithms that select/combine the state-of-the-art heuristics and local search techniques for minimizing the number of 2D bins [47]. A historical perspective on automated algorithm design, and similarities and differences between meta-learning in the field of supervised machine learning (classification) and hyper-heuristics in the field of optimization is provided by Pappa et al. [59].

A set of approaches used to deal with the frequency assignment problem (FAP) is proposed for the design of GSM networks [50]. The formulation of FAP focuses on aspects of real-world GSM networks. A memetic algorithm including local search and variation operators is presented. A parallel hyper-heuristic-based model is used to parallelize the approach and to avoid the requirement of the adaptation step of the memetic algorithm. The model is a hybrid and combines a parallel island-based scheme with a hyper-heuristic approach. From this point of view, our approach is not an island model.

A hyper-heuristic approach based on genetic programming, which is called as genetic hyper-heuristic, is introduced for evolving an enhanced version of the Sloan algorithm [62]. A hyper-heuristic algorithm by Salcedo et al., is designed for solving the Jawbreaker puzzle [67]. Topcuoglu proposed a novel hybrid strategy by integrating memory/search algorithms with hyper-heuristic techniques on dynamic environments [68]. Sim et al., proposed a continuously learning system based on hyper-heuristics in order to solve a combinatorial optimization problem. This system is inspired by artificial immune system methods and works by generating new heuristics and sampling problems in its environment [64]. A parallel hyper-heuristic approach for two-dimensional rectangular strip-packing problems is proposed in [36]. This is an island model with a master-slave structure. All the islands run a memetic algorithm-based hyper-heuristic. The basic technique uses Extended Virtual Loser (EVL). The memory-based technique memorizes the past events. It can influence the operations of the evolutionary algorithms using the memory. The EVL technique learns the bad values of the variables based on the worst solutions of the population and computes probabilities to control the mutation steps.

GAs are used as a heuristic selection and parameter tuning layer in our proposed algorithm. GAs have been used to solve search and optimisation problems [27]. They use a computational model similar to the natural processes of selection and evolution. Individuals with better quality have more probability of surviving. GAs can perform efficient search operations in several problem areas. A random population is generated and by applying selection, crossover, and mutation operations, GAs create new solutions through the generations [28]. The best individual becomes the solution of the problem. GAs select the individuals to crossover or mutate. Tournament, roulette wheel, and truncation are the most frequently used selection methods in this process.

Several algorithms have been proposed for both exact and approximate solutions of the QAP. Exact algorithms are limited to solving small data sets of the QAP (up to problem size 35) with massively parallel computers, whereas (meta)-heuristics such as SA, RTS, FAnt, and BLS can provide near-optimal solutions within reasonable optimization times for larger problem instances [7][48][49]. An efficient parallel hybrid genetic algorithm (HGA) is proposed by Tosun [60]. Battiti and Tecchiolli proposed a PGA for the QAP [29]. This PGA subdivides the population of solutions and migration of solutions among the processors occurs during the execution. Detailed information about these algorithms can be found in [30]. James, Rego, and Glover introduced a cooperative parallel TS algorithm (CPTS) for the QAP [39]. The CPTS provides high-quality solutions for the problem instances in QAPLIB with acceptable computational times. A detailed survey about the classical QAP optimization algorithms can be found in [8].

To the best of our knowledge, our proposed algorithm (MSH-QAP) is the first parallel hyper-heuristic algorithm in the literature that has been developed for the solution of the QAP so far. We use four different low-level heuristics and implement a GA layer on the master node with a global population to select the heuristics and tune their parameters. Parallel MSH-QAP significantly reduces the overall execution time of the hyper-heuristic algorithms and provides a high performance means of exploring NP-Hard optimization problems. Several heuristics are imported into MSH-QAP with respect to the NFL theory [26]. Low-level heuristics that are used by MSH-QAP algorithm are explained in the third section of our study.

3. Multistart Hyper-heuristic Algorithm (MSH-QAP)

In this section, we introduce our proposed algorithm, Multistart Hyper-heuristic Algorithm for the QAP (MSH-QAP). There exist two phases for the execution of the MSH-QAP algorithm. In the first phase, a GA is run on the grid and parameters of the heuristics are optimized and the best heuristic is decided among RTS, SA, FAnt, and BLS for the given problem instance. The solution quality is improved by using several heuristic mechanisms on a parallel computation environment. The execution of these heuristics is a time consuming process therefore, all of the fitness evaluations of the chromosomes are calculated on a separate slave node by using MPI communication paradigm. If the solution found by the first phase of the MSH-QAP is not an optimal one with respect to the solutions in the QAP benchmark library then the second phase of the MSH-QAP is started. In this phase, the best selected heuristic and its near-optimal parameter settings are given to all of the slave nodes and executed with multistarts.

The flowchart of the MSH-QAP can be found in Figure 1. The MSH-QAP pseudocode for the master and slave nodes can be found in Algorithms 1 and 2 respectively.

3.1. Chromosome Structure

The chromosome structure of the MSH-QAP algorithm consists of three segments (see Figure 2). The leftmost segment of the chromosome keeps control of the solution vector for the QAP. The segment in the middle is the heuristic part that holds the information of search heuristic to be applied to the solution vector (SA, RTS, FAnt, and BLS are the alternatives for this segment). The rightmost segment contains the parameters of the selected heuristic. Parameters of the heuristics such as number of failures, tabu list size, and etc. are the data preserved in this field in

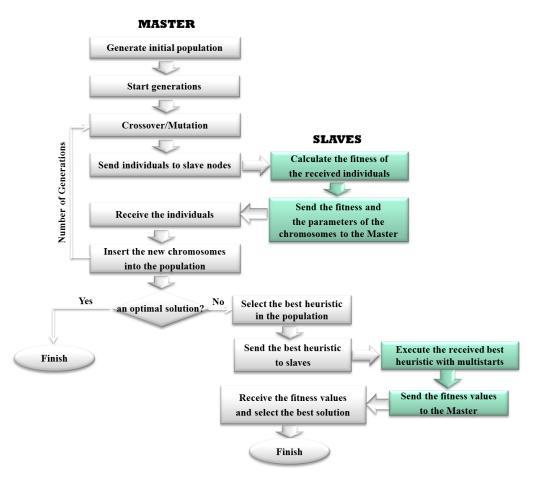


Figure 1: Flowchart of the MSH-QAP algorithm (green boxes are executed at the slaves).

Algorithm 1: Pseudocode for the Master Node of Multistart Hyper-heuristic Algorithm (MSH-QAP)

1 /*First Phase*/ 2 *p*: population; 3 generate_initial_population(p); 4 for $i \leftarrow 1$ to number_of_generations do **for** $k \leftarrow 1$ to number_of_slaves **do** 5 6 **crossover**(*p*); **mutation**(*p*); 7 send offspring chromosome to slave $k \parallel l$ to execute the selected heuristic at the slave side 8 **receive** calculated offspring chromosome from slave_k 9 insert offspring chromosome into the population if better than any individual 10

```
12 if (the fitness value of the best individual is not the same with the fitness value of an optimal)
```

- **13 for** $k \leftarrow 1$ to number_of_slaves **do**
- send the selected best chromosome to $slave_k // to run the best heuristic with multistarts$ 14
- **receive** the calculated chromosome from slave_k 15

16 report the best chromosome sent by the slaves as the best solution

^{11 /*}Second Phase*/

Algorithm 2: Pseudocode for the Slave Nodes of Multistart Hyper-heuristic Algorithm (MSH-QAP)

1 /*First Phase*/

- **2** for $i \leftarrow 1$ to number_of_generations **do**
- 3 **receive** chromosome from Master Node
- 4 **calculate** the fitness of the received chromosome
- **send** the calculated chromosome to the Master Node
- 6 /*Second Phase*/
- 7 if (the fitness value of the best individual is not the same with the fitness value of an optimal)
- 8 receive the currently best available heuristic and its parameters from Master Node
- 9 iterator $i \leftarrow 0$;
- 10 while (*i*++ < *number_of_multistarts*) do
- 11 execute the meta-heuristic encoded in the selected chromosome with well-tuned parameters
- 12 send the best discovered solution to Master Node

accordance with the type of the chosen heuristic. Parameters segment of the chromosome is a flexible array therefore it is adaptive and can handle different number of parameters depending on the type of selected heuristic.

For example, if the chromosome represents a robust tabu search heuristic then the leftmost segment is the permutation of the QAP, the second segment is a string ("robust tabu search"), and the rightmost one is an array of size four that holds parameters such as (5,000*n, 9*n, 11*n, n*n) where *n* is the size of the QAP.

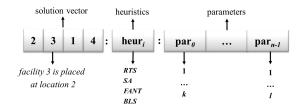


Figure 2: Chromosome structure for the MSH-QAP Algorithm.

3.2. Crossover and Mutation Operators

Crossover and mutation are the main operators of a GA to explore a search space of a given problem. For every chromosome, we randomly generate a solution vector before applying the heuristic. We use crossover and mutation operators for selecting the heuristics and setting the parameters. The use of the heuristics on the population are evenly distributed, which means that in a population with 24 individuals, we produce the same number of individuals for each heuristic (6 individuals for each heuristic SA, RTS, FAnt, and BLS) and keep this distribution until the end of the generations by applying selection, crossover, and mutation on the same chromosomes.

The crossover operator works on the parameters segment by cutting the rightmost 50% part of the segment. Mutation operator randomly replaces the parameters within the given boundaries. As it can be seen in Figure 2, the parameters can be chosen between [1...k]. Elitist selection is used at the end of each generation. A child chromosome with a better fitness value than an existing similar kind of heuristic in the population is replaced (see Figures 3 and 4).

Various parameters of the heuristics used in MSH-QAP algorithm need to be tuned well for its efficiency [52]. Therefore, an adaptive parameter setting mechanism (layer) is used for MSH-QAP algorithm in order to explore the search space in a more effective way. The crossover and mutation operators of the MSH-QAP algorithm try to tune the near-optimal parameter settings for the given heuristics while optimizing the solution of the problem. GA is applied in the first phase of the MSH-QAP algorithm.

Parent-1	2	3	1	4 :	heur _i	:	10	400	10,000
D					_				
Parent-2	2	3	1	4 :	heur _i	:	20	200	50,000
Child	2	3	1	4 :	heur _i	:	10	200	50,000

Figure 3: Crossover Operator for the MSH-QAP Algorithm.

2	3	1	4	$\left \cdot \right $	heur _i	:	10	 50,000
2	3	1	4	.	heur _i	:	↓ 20	 50,000

Figure 4: Mutation Operator for the MSH-QAP Algorithm.

3.3. Fast Evaluation of New Permutations

Exchanging two units of an existing solution and producing a new permutation is proved to be the best way to explore the search space of the QAP. This approach allows us to calculate the cost of the new permutation in a very fast manner by only finding the difference with the former solution [23]. This method is used as a performance increasing calculation method in our proposed algorithm, MSH-QAP. Starting from a solution ϕ , a neighbor solution π is obtained by permuting units r and s:

$$\pi(k) = \phi(k) \ \forall k \neq r, s$$

$$\pi(r) = \phi(s)$$

$$\pi(s) = \phi(r)$$
(5)

If the matrices are symmetrical, the value of a move, $\Delta(\phi, r, s)$ is:

$$\Delta(\phi, r, s) = \sum_{i=1}^{n} \sum_{j=1}^{n} (a_{ij} b_{\phi(i)\phi(j)} - a_{ij} b_{\pi(i)\pi(j)})$$

$$= 2 \cdot \sum_{k \neq r, s}^{n} (a_{sk} - a_{rk}) (b_{\phi(s)\phi(k)} - b_{\phi(r)\phi(k)})$$
(6)

3.4. Communication Topology of the Algorithm

MSH-QAP algorithm uses a master and slave communication topology (star) during the generations. The master node keeps the population and sends the heuristics to be executed to the slaves. In addition to the type of the heuristic to be run on the slave, the message also keeps the parameters of the executed heuristic. After the execution of the heuristic by the slave node, the master node receives the solution and inserts the information of the new chromosome to the population if it is better than any existing solution (see also Figure 1). Through the generations, the parameters of the heuristics and the solution quality of the problem are improved with this method. Figure 5 presents the master-slave (star) communication topology of the MSH-QAP algorithm.

3.5. Low-level Heuristics Used in the MSH-QAP Algorithm

This section gives brief information about the (meta)-heuristics used by our proposed algorithm, MSH-QAP. The (meta)-heuristics are the algorithms, Simulated Annealing (SA), Robust Tabu Search (RTS), Fast Ant System (FAnt), and Breakout Local Search (BLS) that have been reported to be among the best performing ones for the solution of the QAP. Although only these four algorithms are used in the MSH-QAP algorithm, there is no constraint for the number of heuristics that MSH-QAP algorithm can import into the search process.

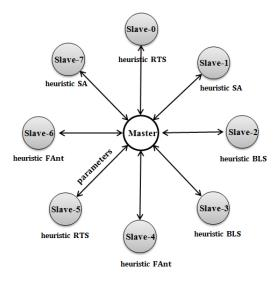


Figure 5: Communication Topology of the Algorithm (master node sends the information of the heuristics and gets back the solution of the problem and the execution information of the heuristic). There are slaves and a master in the communication topology. Each slave is executing a different heuristic and sending the evaluated chromosome to the master node.

3.5.1. Simulated Annealing

Simulated Annealing (SA) is inspired from the annealing process in metallurgy [40][41][42]. If metal cools very fast, the atoms cannot get chance to produce a powerful lattice and are settled in a random manner, resulting in a fragile metal. If the temperature is decreased very slowly, the atoms have more time to construct strong crystals and this increases the quality of the product. The SA algorithm implemented for the QAP uses a temperature reheating technique during the execution [43]. The temperature reheating is intended to allow the algorithm to escape from particular local minima regions when the temperature reaches to a very low value. This permutation is the current best solution π_{best} and current best evaluation is $f(\pi_{best})$. The initial temperature is $T_0= 0.005.f(\pi_{best})$. In function *GenerateRandomNeighbor*(π), a neighbor π' of π is obtained by swapping the position of two items *i* and *j*. Pair-swaps are applied sequentially for each solution π for all k = 1,...,n.

All moves that improve the current solution are accepted. Moves that worsen it are accepted based on the Metropolis condition. This acceptance criterion is implemented by the function $Accept(T_n, \pi, \pi')$. For the cooling schedule, we retain the temperature level for *c.n* consecutive swaps, where *c* is a parameter. Some initial experiments show that c = 100 gives a nice performance. Geometric cooling is used with the temperature at iteration *i*+1 being set to T_i +1 $= \alpha . T_i$ with $\alpha = 0.9$. When the temperature is below 1, the temperature value is set to T_0 and restarted with the same cooling process. This temperature schedule is implemented in function *SetTemperature*(T_n , *Iterations*, *c*). The SA algorithm continues until the maximum computation time limit. The number of iterations and initial temperatures are the parameters to be set for the SA algorithm. Details of the SA algorithm are given in Algorithm 3.

3.5.2. Robust Tabu Search

Glower proposed and formalized Tabu Search (meta)-heuristic as a better local search method for the optimization problems [22]. In general, a local search method begins with a starting solution and attempts to improve the solution by visiting neighbor solutions. Neighbor solutions can be generated by changing the initial solution with minor changes. Therefore, local search method explores neighbors of the initial solution for finding a better solution. Local search method can terminate in local optima or on a landscape where all neighbors have similar quality. When this happens, local search method stops with a suboptimal solution which might be far away from the global optima. In order to remove this drawback of local search, Tabu search introduces two novel properties. To avoid getting stuck into local optima, Tabu Search can prefer a neighbor solution with a worse quality if other neighbors do not provide a better solution than the initial solution. This move can make Tabu search get rid of the local optima.

As a second property, Tabu Search does not visit previous neighbor solutions if they have been visited before or if

Algorithm 3: Simulated Annealing for the QAP

1 T_0 is the initial temperature 2 π is a solution vector 3 generate initial solution π 4 $\pi_{best} \leftarrow \pi$ 5 $T_0 \leftarrow$ initial value 6 while (termination condition is not satisfied) do $\pi' \leftarrow GenerateRandomNeighbour(\pi)$ 7 $\pi'' \leftarrow Accept(T_n, \pi, \pi')$ 8 if $(f(\pi') < f(\pi_{best}))$ then 9 10 $T_{n+1} \leftarrow SetTemperature(T_n, Iterations, c)$ 11 12 $\pi \leftarrow \pi''$ 13 return π_{best}

they are marked by the user as forbidden locations. To implement this property, a taboo list is kept to store the visited solutions. Because of this property, the method name is termed as Tabu. In practice, taboo list can be implemented with various data structures held in memory. This list can hold the visited and forbidden solutions. By limiting the size of the list, it can be used as a short-term memory. When the list is filled, the oldest entry is deleted as First-In First-Out (FIFO) queue. RTS has been applied to solve QAP very effectively so far [12, 23]. The algorithm of RTS is presented in Algorithm 4. Maximum number of failures, tabu tenure upper limit, tabu tenure lower limit, and aspiration value are the parameters to be set for the RTS heuristic.

Algorithm 4: Robust Tabu Search Algorithm [23]

- 1 Authorized: If a move is not tabu, it is authorized.
- 2 Aspired: Allow tabu moves if they are decided to be interesting.
- **3 Tabu List:** A list to forbid reverse move.
- 4 Neighbor: Each location in the permutation is considered as neighbor.
- 5 RTS (FLOW, DIST, MaxIter, BestPerm, MinSize(<n×n/2), MaxSize(<n×n/2), Aspiration(>n×n/2));
- 6 TABU_LIST \leftarrow {};
- 7 CurCost \leftarrow QAP_Cost(BestPerm);
- 8 CurSol ← BestPerm;
- 9 Delta[i][j] \leftarrow ComputeDelta(); /* i = 0,...,n, j = 0,...,n */
- 10 TABU_LIST[i][j] \leftarrow (n×i+j); /* i = 0,...,n-1, j = 0,...,n-1 */

11 **for** (*iteration* \leftarrow 1; *iteration* < *MaxIter*; *iteration*++) **do**

- 12 | i_retained \leftarrow infinite;
- 13 MinDelta \leftarrow infinite;
- 14 Already_Aspired \leftarrow false;
- 15 **for** (each Neighbor (i, j)) **do**
- 16 current1 \leftarrow TABU_LIST[i][CurSol[j]];
- 17 current2 \leftarrow TABU_LIST[j][CurSol[i]];
- 18 Authorized \leftarrow (current1 < iteration) or (current2 < iteration);
- 19 Aspired \leftarrow (current1 < iteration-Aspiration) or (current2 < iteration-Aspiration) or (CurCost + Delta[i][j] < BestCost);
- **if** (*(Aspired and Already Aspired)* or (*Aspired and Delta[i][j] < MinDelta*) or
- 21 (!Aspired and !Already_Aspired and Delta[i][j] < MinDelta and Authorized)) then
- 22 i_retained \leftarrow i;

26

32

33

- 23 $j_retained \leftarrow j;$
- 24 MinDelta \leftarrow Delta[i][j];
- 25 if (Aspired) then
 - Already_Aspired \leftarrow true;
- **if** $(i_retained \neq infinite))$ **then**
- 28 SWAP(CurSol[i_retained], CurSol[j_retained]);

if (*CurCost* < *BestCost*) **then**

BestCost \leftarrow CurCost;

- 29 CurCost \leftarrow CurCost + Delta[i_retained][i_retained];
- 30 TABU_LIST[i_retained][CurSol[j_retained]] \leftarrow iteration + getRandom(MinSize, MaxSize);
- 31 TABU_LIST[j_retained][CurSol[i_retained]] \leftarrow iteration + getRandom(MinSize, MaxSize);
- 34 UPDATE_MOVE_COSTS(FLOW, DIST, CurSol, Delta, i, j, i_retained, j_retained);

3.5.3. Fast Ant System (FAnt)

The Ant Colony Optimization (ACO) algorithms have evolved since their first introduction [14][15]. With Fast Ant System (FAnt) algorithm, a general model developed from the real ant model is presented. This model is called the Ant System (meta)-heuristic and defined by a set of principles for the development of heuristics for several combinatorial optimization problems. Artificial ant systems are developed by making three analogies. (1) Processes simulate real ants that are in charge of building solutions to the combinatorial problem and they are called as Artificial ants. (2) The pheromone trails of the ants corresponds to a common memory that is revised each time that a new solution is found. (3) The queen is a central process in charge of activating and coordinating artificial ants and of managing the common memory. An ant (meta)-heuristic can be described by a set of processes that work through a common memory. The first set of processes, corresponding to the ants, built solutions in a probabilistic way, with probabilities depending on information stored in memory. All these artificial Ant processes are coordinated by a Queen process that also manages the common memory.

Matrix *M* of size $n \times n$ is the common memory. Matrix entry m_{ir} is the facility *i* placed on location *r* in solutions previously generated by the algorithm. The higher the quality and the larger the number of solutions generated with facility *i* placed on location *r*, the higher the m_{ir} value is.

The idea of the Fast Ant System is to design a simple method that incorporates diversification and intensification strategies. This is achieved by reinforcing the attractiveness of the m_{ir} values, the best solution found so far by the search, and clearing the common memory if the process appears to be stagnating. The Ant process builds a new solution by choosing the location r of facility i with a probability proportional to m_{ir} . Then the current solution is improved with a local search technique and sent to the Queen process (see Algorithm 5 for the pseudocode of the ANT process). While implementing intensification and diversification, the Queen process manages the memory matrix M, a variable v and the best solution π^* obtained by the system. Initially v = 1 and $m_{ir} = v$, $\forall i, r$. The Queen repeats the process given in Algorithm 6.

Algorithm 5: Ant Process Pseudocode for FAnt Algorithm [14]

- 1 Receive problem data, memory state and other parameters from the Queen process,
- 2 Build a new solution probabilistically
- 3 Send the new solution to Queen process.

Algorithm 6: Queen Process Pseudocode for FAnt Algorithm [15]

1 Start an Ant Process 2 Wait for a solution π from an Ant process **if** ($\pi = \pi^*$) **then** $| set v \leftarrow v + 1$ $| set m_{ir} = v \forall i, r$ **if** (π is better than π^*) **then** $| set \pi^* \leftarrow \pi$ $| set v \leftarrow 1$ $| set m_{ir} \leftarrow v \forall i, r$ $set m_{i\pi_i} \leftarrow m_{i\pi_i} + r, \forall i$ //R is a parameter used by Queen process

3.5.4. Breakout Local Search (BLS)

Breakout local search (BLS) implements a technique similar to Iterated Local Search (ILS) algorithm [17][16]. It changes between a local search phase and a dedicated perturbation phase iteratively to obtain new promising solution areas. BLS starts from an initial solution, π_0 , and applies the steepest descent procedure to π_0 for reaching a local optimum π . Each round of the steepest descent explores the neighbors and selects the best one. If there is no solution in the neighborhood, it means that a local optima is reached. BLS attempts to escape from this local optimum π by applying dedicated perturbation moves to π (with a suitable number *L*). π is said to be perturbed with these moves. This perturbed solution becomes a new starting point.

A successful local search depends on the right degree of diversification applied to the search. An optimal diversification degree for at a certain solution may not be necessarily optimal for another one. The diversification degree that is applied by a perturbation mechanism depends on the number of perturbation moves (*jump magnitude*) and the type of moves. In a weak diversification environment, the local search has a higher probability of getting stuck into local optimal solutions. This is called stagnation. Conversely, a strong diversification may lead to a random restart with a low probability of obtaining better solutions. The perturbation mechanism of BLS tries to find the most suitable degree of diversification required at a certain stage of the search. BLS does this by dynamically determining the number L of perturbation moves and by adaptively choosing between three types of perturbation moves of different intensities.

The Algorithm 7 presents the solution of BLS for the QAP. Details of the algorithm can be found in [16]. Starting solution of the BLS is randomly chosen and uses the descent procedure to reach a local optimum π . The jump magnitude *L* is decided depending on the search escaped or returned to the previous local optimum. BLS uses *L* perturbation moves to π in order to get a new starting point. Initial jump magnitude, maximal jump magnitude, maximum number of non-improving attractors visited before strong perturb, tabu tenure, smallest probability for applying directed perturbation, and probability for applying random over recency-based perturb are the parameters to be set for the BLS heuristic.

Algorithm 7: Breakout Local Search Heuristic Algorithm [16]

```
1 distance and flow matrices d and f of size n \times n.
2 a permutation \pi over a set of facility locations.
3 \pi \leftarrow random permutation of \{1, ..., n\}
4 c \leftarrow C(\pi) \parallel is the objective value of the current solution
5 Compute the initial n \times n matrix \delta of move gains
6 \pi_{best} \leftarrow \pi // \pi_{best} is the best solution found so far
7 c_{best} \leftarrow c // c_{best} is the best objective value reached so far
8 c_p \leftarrow c // c_p is the best objective value of the last descent
9 \omega \leftarrow 0 //\omega is the counter for consecutive non-improving local optima
10 L \leftarrow L_0 //set the number of perturbation moves L to its default value L_0
11 while the termination condition is not satisfied do
        while \exists swap(u, v) such that (c + \delta(\pi, u, v)) < c do
12
             \pi_{best} \leftarrow \pi \oplus swap(u, v) // \text{ perform the best-improving move}
13
             c \leftarrow c + \delta(\pi, u, v)
14
             H_{uv} \leftarrow Iter // update iteration number when move uv was last performed
15
             Update Matrix \delta
16
             Iter \leftarrow Iter + 1
17
        if (c < c_{best}) then
18
             \pi_{best} \leftarrow \pi; c_{best} \leftarrow c; // update the recorded best solution
19
            \omega \leftarrow 0; // reset counter for consecutive non-improv. local optima
20
21
        if (c \neq c_p) then
         \omega \leftarrow \omega + 1;
22
        // determine the perturbation strength L to be applied to \pi
23
        if (\omega > T) then
24
            // search seems to be stagnating, set L to a large value
25
26
           L \leftarrow L_{max}; \omega \leftarrow 0;
        if (c = c_p) then
27
             L \leftarrow L + 1 // search returned to the previous local optimum, increase jump magnitude by one
28
29
        else
         L \leftarrow L_0 // search escaped from the previous local optimum, reinitialize jump magnitude
30
        // perturb the current local optimum \pi with L perturb. moves
31
        c_p < c; // update the objective value of the previous local optimum
32
        \pi \leftarrow Perturbation(\pi, L, H, TER, \delta, \omega);
33
```

4. Performance Evaluation of Experimental Results

In this section, we present the results of our experiments that are obtained with the MSH-QAP algorithm. 134 problem instances given in the QAP benchmark, QAPLIB, are solved during the experiments [3]. Since most of the state-of-the-art QAP algorithms are evaluated on these problem instances, QAPLIB provides a fair ground to compare the solutions with the other algorithms in the literature. The QAP instances are analyzed on four types of problem instances categorized by Stützle [56]. The classified instances given by Stützle are:

Type 1. Unstructured, randomly generated instances have distance matrix that is randomly generated based on a uniform distribution.

Type 2. *Instances with Grid-based distances* contain instances in which the distances are the Manhattan distance between points on a grid.

Type 3. Real-life instances are produced from real-life QAP applications.

Type 4. Real-life-like instances are generated instances that are similar to real-life QAP problems.

We compare our results with those of the recent state-of-the-art (meta)-heuristics in terms of solution quality and computational effort and discuss the robustness and scalability issues of the proposed algorithm. Experiments are performed on a High Performance Cluster (HPC) computer which has 46 nodes, each with 2 CPUs giving 92 CPUs. Each CPU has 4 cores giving a total of 368 cores. Each node has 16GB of RAM giving 736 GB of total memory. High-bandwidth communication is available among nodes, using two 24 port Gbps ethernet switches, and one 24 port infiniband switch, providing very low latency messaging with a capacity of 8Gbps. C++ and the MPI libraries are used during the development [44][57]. Tests are performed 10 times for each problem instance and the average values are reported. Table 1 presents the parameters used for the GA phase of the MSH-QAP algorithm during the experiments.

Table 2 presents the ranges of the parameters for the low-level heuristics that are optimized during the experiments. The last column of the Table gives the overall best ranges of the parameters that are used by the heuristics. Some of the parameters increase with respect to the problem size n.

Parameter	Setting
Population Size	24
Number of generations	10
Number of processors	64
Number of multistarts	5
Crossover ratio	50%
Mutation ratio	1%

Table 1: Parameter settings for the MSH-QAP algorithm

Settings the right parameters has a significant impact on the performance of a heuristic algorithm [65][66]. There is no exact method defined for this process and previously prepared parameters may not produce good performance for every problem instance. In the first phase of our algorithm, the parameters used for the SA, RTS, FAnt, and BLA algorithms are tuned adaptively by using crossover and mutation operators. For the SA algorithm, the acceptance probability, the annealing schedule temperature, and initial temperatures are set. For the RTS algorithm, maximum number of failures, tabu tenure, and aspiration values are optimized and for the FAn algorithm, number of FAnt iterations, ant memory, parameter for managing the traces, and iteration counters are optimized. For BLS, initial jump magnitude, maximul number of non-improving attractors visited before strong perturb, tabu tenure, smallest probability for applying directed perturbation, and probability for applying random over recency-based perturb are tunes. How the heuristic algorithms perform through the generations (initial population and 20 generations) is given in the Table 3. The table shows the deviation percentages of the heuristics.

Heuristic	parameter name	range	observed best range
SA	initial temperature	[1, 200]	[45, 70]
SA	number of iterations	$[100 \times n, 3000 \times n]$	$[2500 \times n, 3000 \times n]$
	max. number of failures	$[100 \times n, 10000 \times n]$	$[9000 \times n, 10000 \times n]$
RTS	tabu tenure lower limit	$[2 \times n, 10 \times n]$	$[8 \times n, 9 \times n]$
	tabu tenure upper limit	$[11 \times n, 20 \times n]$	$[11 \times n, 12 \times n]$
	aspiration value	$[n \times n, 10 \times (n \times n)]$	$[n \times n, 2 \times (n \times n)]$
	number of iterations	$[10 \times n, 5000 \times n]$	$[4000 \times n, 5000 \times n]$
FAnt	parameter for managing the traces (R)	[1, <i>n</i>]	$[1, 0.2 \times n]$
	parameter for managing the traces (<i>increment</i>)	[1, <i>n</i>]	$[1, 0.3 \times n]$
	initial jump magnitude	$[0.01 \times n, 0.5 \times n]$	$[0.04 \times n, 0.18 \times n]$
BLS	maximal jump magnitude	$[0.1 \times n, 0.9 \times n]$	$[0.5 \times n, 0.7 \times n]$
DLO	maximum number of non-improving attractors	[100, 5000]	[2500, 2900]
	tabu tenure	$[2 \times n, 18 \times n]$	$[8 \times n, 12 \times n]$

Table 2: Ranges of the parameters for the low-level heuristics that are optimized during the experiments. The last column of the table shows the optimized parameter ranges for the heuristics (*n* is the QAP size).

Table 3: Deviation percentages of the heuristics from the best known solutions through generations. Initial population (having randomly selected parameters for the heuritics) and optimized parameters after 20-generations are presented. The experiments are carried out 30 times for nug30 problem instances.

Heuristic	initial population deviation $(\%)$	deviation after 20-generations (%)	improvement percentage (%)
SA	164.40	0.50	99.7%
RTS	267.71	0.04	99.9%
FAnt	51.01	0.05	98.9%
BLS	142.42	0.03	99.9%

4.1. The Effect of Multistart Process

Multistarting a heuristic from a different point is an efficient technique that has been used for most of the stateof-the-art algorithms [37][38][39]. It helps the algorithm prevent from stucking into local optima by restarting the exploration with a new beginning solution randomly. In Figure 6, we can observe its positive effect on the average of the solution quality when the number of multistarts is increased for tai100a problem instance. The experiments are performed with a single, 5, and 50 multistarts respectively for 30 times. 27.1% improvement in the average deviation of the obtained results is observed with 50 multistarts with respect to a non-multistarting solution method. The results are given with respect to the Best Known Solution (BKS) of the tai100a problem instance in the QAPLIB.

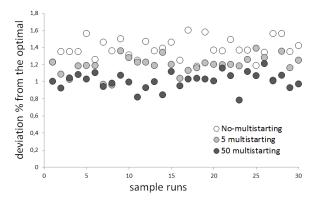


Figure 6: The effect of multistart for tai100a (having the same parameter settings for each run of RTS).

4.2. Fitness Distance Landscape Analysis of the QAP instances

Fitness Distance Correlation (FDC) defines an efficient analysis of the QAP landscape and local optima with respect to the fitness value and similarities to the best known solutions [51][53][54]. FDC is a parameter to decide which type of heuristic to apply to a problem instance depending on its FDC analysis. The QAP instances are reported to have very unstructured landscapes [55]. The local optima of the QAP instances are not restricted to small search spaces and they are not very correlated with each other (tal100b is an exception to this evaluation). Therefore, most of the QAP instances have no exploitable structure with respect to the distribution of the local optima. For that reason, we use a random number generator for different starting points of the QAP instances during GA and multistart phases of the algorithm.

4.3. Comparison with the state-of-the-art (meta)-heuristics

Optimal results obtained with MSH-QAP algorithm for 122 QAPLIB problem instances are presented in Table 4. Although the number of generations is 10 for the MSH-QAP algorithm and there exists a second phase, optimal results of these instances are found at the very early generations (mostly at the first generation) and terminated the execution of the algorithm for the next generations. The second phase of the MSH-QAP algorithm is not started for these instances. The execution time of these results are shorter than the other problem instances of whose optimal solutions are not found by MSH-QAP algorithm. SA and FAnt algorithms are observed to outperform RTS and BLS for the small problem instances (up to 30 problem size) with their performances however, RTS and BLS outperform both of these algorithms as the problem size increases and dominates the population of the genetic phase of the algorithm.

The state-of-the-art algorithms in the literature, Multi-Start TS Algorithm JRG-DivTS [38], Iterated Tabu Search (ITS) [12], Self Controlling Tabu Search (SC-Tabu) [11], Ant Colony Optimization GA/Local Search Hybrid ACO/GA/LS [9], GA Hybrid with Concentric TS Operator GA/C-TS [10], GA Hybrid with a Strict Descent Operator GA/SD [10], Parallel Hybrid Algorithm (PHA) [60], Memetic search for the QAP (BMA) [48], Great Deluge and Tabu Search (GDA) [49] are selected to be compared with MSH-QAP algorithm during our experiments. Tables 5-8 present the results of our experiments with respect to the four categories defined by Stützle respectively (the best performing first three results are given in bold face).

Instance	BKS	Found	APD	BPD	min.	Instance	BKS	Found	APD	BPD	min.
bur26a	5426670	10	0	0	1.3	lipa60b	2520135	10	0	0	3.0
bur26b	3817852	10	0	0	1.3	lipa70a	169755	10	0	0	3.5
bur26c	5426795	10	0	0	1.3	lipa70b	4603200	10	0	0	3.5
bur26d	3821225	10	0	0	1.3	lipa80a	253195	10	0	0	4.0
bur26e	5386879	10	0	0	1.3	lipa80b	7763962	10	0	0	4.0
bur26f	3782044	10	0	0	1.3	lipa90a	360630	10	0	0	4.5
bur26g	10117172	10	0	0	1.3	lipa90b	12490441	10	0	0	4.5
bur26h	7098658	10	0	0	1.3	nug14	1014	10	0	0	0.7
chr12a	9552	10	0	0	0.6	nug15	1150	10	0	0	0.8
chr12b	9742	10	0	0	0.6	nug16a	1610	10	0	0	0.8
chr12c	11156	10	0	0	0.6	nug16b	1240	10	0	0	0.8
chr15a	9896	10	0	0	0.8	nug17	1732	10	0	0	0.9
chr15b	7990	10	0	0	0.8	nug18	1930	10	0	0	0.9
chr15c	9504	10	0	0	0.8	nug20	2570	10	0	0	1.0
chr18a	11098	10	0	0	0.9	nug21	2438	10	0	0	1.1
chr18b	1534	10	0	0	0,9	nug22	3596	10	0	0	1.1
chr20a	2192	10	0	0	1.0	nug24	3488	10	0	0	1.2
chr20b	2298	10	0	0	1.0	nug25	3744	10	0	0	1.3
chr20c	14142	10	0	0	1.0	nug27	5234	10	0	0	1.4
chr22a	6156	10	0	0	1.1	nug28	5166	10	0	0	1.4
chr22b	6194	10	0	0	1.1	nug30	6124	10	0	0	1.5
chr25a	3796	10	0	0	1.3	rou12	235528	10	0	0	0.6
els19	17212548	10	0	0	1.0	rou15	354210	10	0	0	0.8
esc16a	68	10	0	0	0.8	rou20	725522	10	0	0	1.0
esc16b	292	10	0	0	0.8	scr12	31410	10	0	0	0.6
esc16c	160	10	0	0	0.8	scr15	51140	10	0	0	0.8
esc16d	16	10	0	0	0.8	scr20	110030	10	0	0	1.0
esc16e	28	10	0	0	0.8	sko42	15812	10	0	0	2.1
esc16f	0	10	0	0	0.8	sko49	23386	10	0	0	2.8
esc16g	26	10	0	0	0.8	sko56	34458	10	0	0	2.8
esc16h	996	10	0	0	0.8	sko64	48498	10	0	0	3.2
esc16i	14	10	0	0	0.8	sko72	66256	10	0	0	3.6
esc16j	8	10	0	0	0.8	sko81	90998	10	0	0	4.1
esc32a	130	10	0	0	1.6	sko90	115534	10	0	0	4.5
esc32b	168	10	0	0	1.6	sko100e	149150	10	0	0	75.0
esc32c	642	10	0	0	1.6	sko100f	149036	10	0	0	75.0
esc32d	200	10	0	0	1.6	ste36a	9526	10	0	0	1.8
esc32e esc32f	2 2	10	0 0	0 0	1.6	ste36b ste36c	15852	10	0 0	0 0	1.8 1.8
		10			1.6		8239110	10		0	
esc32g esc32h	6 438	10 10	0 0	0 0	1.6 1.6	tai12a tai12b	224416 39464925	10 10	0 0	0	0.6 0.6
esc64	438	10	0	0	3.2	tai120	388214	10	0	0	0.0
esc128	64	10	0	0	5.2 6.4	tai15b	51765268	10	0	0	0.8
had12	1652	10	0	0	0.4	tai17a	491812	10	0	0	0.8
had12	2724	10	0	0	0.0	tai20a	703482	10	0	0	1.0
had14	3720	10	0	0	0.8	tai20a	122455319	10	0	0	1.0
had18	5358	10	0	0	0.9	tai25a	1167256	10	0	0	1.3
had20	6922	10	0	0	1.0	tai25b	344355646	10	0	0	1.3
kra30a	88900	10	0	0	1.5	tai30a	1818146	10	0	0	1.5
kra30b	91420	10	0	0	1.5	tai30b	637117113	10	0	0	1.5
kra32	88700	10	0	0	1.6	tai35a	2422002	10	0	Ő	1.8
lipa20a	3683	10	0	0	1.0	tai35b	283315445	10	0	0	1.8
lipa20a	27076	10	0	0	1.0	tai40b	637250948	10	0	0	2.0
lipa200	13178	10	0	0	1.5	tai50b	458821517	10	0	0	3.0
lipa30b	151426	10	0	0	1.5	tai60b	608215054	10	0	0	3.2
lipa40a	31538	10	0	0	2.0	tai64c	1855928	10	0	0	3.3
lipa40b	476581	10	0	0	2.0	tai80b	818415043	10	0	0	4.0
lipa50a	62093	10	0	0	2.5	tai100b	1185996137	10	0	0	75.0
lipa50b	1210244	10	0	0	2.5	tho30	149936	10	0	0	1.5
lipa60a	107218	10	Ő	0	3.0	tho40	240516	10	0	Ő	2.0
tai50b	818415043	10	Ő	Ő	4.0	wil50	8133398	10	Ő	õ	2.5
			v	÷				1.1.	v	~	5.0

Table 4: 122 optimal solutions found by our proposed algorithm, MSH-QAP.

The overall deviation percentage of the MSH-QAP algorithm for the problems categorized by Stützle is 0.035% which is among the best three algorithms that are reported in this study. This is a high performance result and proves the robustness of the algorithm when compared with the other the state-of-the-art algorithms in the literature. For Type 1, MSH-QAP is the third algorithm with respect to the performance of the other algorithms. The average deviation of the first two algorithms (BMA and PHA) is 0.130% on the average, whereas MSH-QAP has only 0.174% deviation from the BKS. The deviation of MSH-QAP for the well-known problem instance *tai100a* is the best performing one among the selected algorithms. For Type 2 problems, algorithms BHA, BMA, and CPTS perform 0.0% deviation, whereas MSH-QAP has only 0.001% deviation. For problem Types 3 and 4, MSH-QAP is among the best performing algorithms in literature having 0.0% deviation with respect to the BKS results reported in the QAPLIB.

The number of evaluations is an important criterion for the heuristics while judging their performances. For example, MSH-QAP and TLBO-RTS [7] use the same fast evaluation technique that only calculates the delta part of the new solution. The study given in [18] uses a calculation that evaluates every new solution from scratch. This is a very costly operation and therefore the number of evaluations in this paper is lower than our study and its performance is worse than our solution quality. The authors report that even the number of evaluations is increased, their stagnation mechanism does not work as well as our local search techniques. MSH-QAP and TLBO-RTS have almost the same number of evaluations. The number of processors used by TLBO-RTS is larger than that of our experiments. Even with these experimental setups, MSH-QAP outperforms the TLBO-RTS. The number of evaluation performed by MSH-QAP can be reported as having a good performance when compared with the state-of-the-art heuristics.

		MSH	-QAP	JRG-I	DivTS	ITS	SC-	Tabu	ACO/O	GA/LS	GDA	BMA	PHA	CPTS
Instance	BKS	APD	min.	APD	min.	APD	APD	min.	APD	min.	APD	APD	APD	APD
tai20a	70382	0	1.0	0	0.2	0	0.246	0.001	-	-	0	0	0	0
tai25a	1167256	0	1.3	0	0.2	0	0.239	0.03	-	-	0	0	0	0
tai30a	1818146	0	1.5	0	1.3	0	0.154	0.07	0.341	1.4	0.091	0	0	0
tai35a	2422002	0	1.8	0	4.4	0	0.280	0.18	0.487	3.5	0.153	0	0	0
tai40a	3139370	0.261	30.0	0.222	5.2	0.220	0.561	0.20	0.593	13.1	0.261	0.059	0	0.148

0.889

0.940

0.648

0.977

0.548

0.23

0.41

1.0

1.99

0.45

0.901

1.068

1.178

1.115

0.812

29.7

58.5

152.2

335.6

84.9

0.276

0.448

0.832

0.874

0,326

0.131

0.144

0.426

0.405

0.129

0

0

0.644

0.537

0.131

0.440

0.476

0.570

0.558

0.243

4941410

7205962

13499184

21059006

tai50a tai60a

tai80a

tai100a

Average

0.165

0.270

0 530

0.338

0.174

37.5

45.0

60.0

75.0

28.1

0.725

0.718

0.753

0.825

0.360

10.2

25.7

52.7

142.1

26.88

0.410

0.450

0.360

0.300

0.193

Table 5: Comparison of the MSH-QAP algorithm with state-of-the-art algorithms on Type-1 problem instances.

Table 6: Comparison of the MSH-QAP algorithm with state-of-the-art algorithms on Type-2 problem instances.

		MSH-	QAP	JRG-I	DivTS	ACO/0	GA/LS	GA/	SD	GA/C	C-TS	GDA	BMA	PHA	CPTS
Instance	BKS	APD	min.	APD	min.	APD	min.	APD	min.	APD	min.	APD	APD	APD	APD
sko42	15812	0	2.1	0	4.0	0	0.7	0.014	0.16	0	1.2	0	0	0	0
sko49	23386	0	2.5	0.008	9.6	0.056	7.6	0.107	0.28	0.009	2.1	0.005	0	0	0
sko56	34458	0	2.8	0.002	13.2	0.012	9.1	0.054	0.42	0.001	3.2	0.001	0	0	0
sko64	48498	0	3.2	0	22.0	0.004	17.4	0.051	0.73	0	5.9	0	0	0	0
sko72	66256	0	3.6	0.006	38.0	0.018	70.8	0.112	0.93	0.014	8.4	0.007	0	0	0
sko81	90998	0	4.1	0.016	56.6	0.025	112.3	0.087	1.44	0.014	13.3	0.019	0	0	0
sko90	115534	0	4.5	0.026	89.6	0.042	92.1	0.139	2.31	0.011	22.4	0.031	0	0	0
sko100a	152002	0.003	75.0	0.027	129.2	0.021	171.0	0.114	3.42	0.018	33.6	0.029	0	0	0
sko100b	153890	0.004	75.0	0.008	106.6	0.012	192.4	0.096	3.47	0.011	34.1	0.015	0	0	0
sko100c	147862	0.003	75.0	0.006	126.7	0.005	220.6	0.075	3.22	0.003	33.8	0.013	0	0	0
sko100d	149576	0.004	75.0	0.027	123.5	0.029	209.2	0.137	3.45	0.049	33.9	0.013	0	0.006	0
sko100e	149150	0	75.0	0.009	108.8	0.002	208.1	0.071	3.31	0.002	30.7	0	0	0	0
sko100f	149036	0	75.0	0.023	110.3	0.034	210.9	0.148	3.55	0.032	35.7	0.013	0	0	0,003
Average		0.001	36.4	0.012	72.1	0.020	117.1	0.093	2.1	0.013	19.9	0.011	0	0	0

		MSH	QAP	JRG-DivTS	ACO/GA/LS	GA/SD	ITS	GA-C/TS	SC-TABU	GDA	BMA	PHA	CPTS
Instance	BKS	APD	min.	APD	BPD	APD	APD	APD	APD	APD	APD	APD	
kra30a	88900	0	1.5	0	0	-	0	-	0.714	-	0	0	-
kra30b	91420	0	1.5	0	0	0.253	0	0	0.178	-	0	0	-
kra32	88700	0	1.6	0	0	0.037	-	0	-	-	0	0	-
ste36a	9526	0	1.8	0	0	-	0.04	-	-	-	0	0	0
ste36b	15852	0	1.8	0	0	0.246	0	0.005	-	-	0	0	-
ste36c	8239110	0	1.8	0	0	0.015	0	0	-	-	0	0	0
esc32b	168	0	1.6	0	0	0	0	0.039	-	-	0	0	-
esc32c	642	0	1.6	0	0	0	0	0	-	-	0	0	-
esc32d	200	0	1.6	0	0	0	0	0	-	-	0	0	-
esc32e	2	0	1.6	0	0	0	0	0	-	0	0	0	-
esc32g	6	0	1.6	0	0	0	0	-	-	0	0	0	-
esc32h	438	0	1.6	0	0	0	0	-	-	0	0	0	-
esc64a	116	0	3.2	0	0	0	0	0	-	0	0	0	-
esc128	64	0	6.4	0	0	0	0.01	0	-	-	0	0	-
Average		0	2.1	0	0	0.045	0	0.004	0.446	0	0	0	0

Table 7: Comparison of the MSH-QAP algorithm with state-of-the-art algorithms on Type-3 problem instances.

Table 8: Comparison of the MSH-QAP algorithm with state-of-the-art algorithms on Type-4 problem instances.

		MSH	-QAP	JRG-I	DivTS	IT	S	ACO/0	GA/LS	SC-T	ABU	BMA	PHA	CPTS
Instance	BKS	APD	min.	APD	min.	APD	min.	APD	min.	APD	min.	APD	APD	APD
tai20b	122455319	0	1.0	0	0.2	0	0.01	-	-	0	0.002	0	0	0
tai25b	344355646	0	1.3	0	0.5	0	0.01	-	-	0.007	0.010	0	0	0
tai30b	637117113	0	1.5	0	1.3	0	0.01	0	0.3	0	0.034	0	0	0
tai35b	283315445	0	1.8	0	2.4	0.02	0.08	0	0.3	0.059	-	0	0	0
tai40b	637250948	0	2.0	0	3.2	0.01	0.2	0	0.6	0	0.092	0	0	0
tai50b	458821517	0	3.0	0	8.8	0.02	0.5	0	2.9	0.002	0.23	0	0	0
tai60b	608215054	0	3.2	0	17.1	0.04	1.7	0	2.8	0	0.41	0	0	0
tai80b	818415043	0	4.0	0.006	58.2	0.23	3.0	0	60.3	0.003	1.0	0	0	0
tai100b	1185996137	0	5.0	0.056	118.9	0.14	6.66	0.01	698.9	0.014	1.98	0	0	0,001
Average		0	2.5	0.07	23.4	0.051	1.35	0.001	109.4	0.009	0.47	0	0	0

4.4. Robustness and Scalability

MSH-QAP algorithm involves randomization therefore, achieving solutions within a desired solution quality range is an important aspect. In order to prove this issue, each problem instance in the experiments is solved 10 times and the average of the results are reported. The overall average deviation of the MSH-QAP is 0.013% for 134 problem instances in the QAPLIB while achieving optimal solutions of 122 instances. The MSH-QAP algorithm is capable of handling larger number of heuristics and can improve its solution quality by this way.

Another important aspect of the parallel algorithms is the speed-up and scalability obtained by the proposed algorithm. MSH-QAP algorithm uses a dynamic load balancing method. Whenever a processor finishes the execution of its current task, it sends a message to the master node to request a new task. This is necessary because the execution of the heuristics take varying amounts of CPU time. The total execution time of the algorithm is reduced proportionally with the given number of processors. As the number of processors is increased, the execution time decreases within a ratio very close to processor number. The architecture of the software is a master and slave paradigm. Slaves send their results to the master and receive further chromosomes to work on. This architecture is suitable for an HPC environment like ours. When the number of processors is increased from 20 to 60 (three times more processors are used) only an overhead of 8.7% is observed in the execution time due to the messaging. Therefore, MSH-QAP algorithm is a scalable algorithm for HPC environments. The performance of the algorithm can be further improved by giving larger number of processors. This will reduce the calculation time of the fitness evaluations and give a higher chance to the user to improve the number of multistarts and explore the landscape of the QAP more effectively. Figure 7 presents the deviation percentages for the problem instances where our algorithm cannot find the BKS.

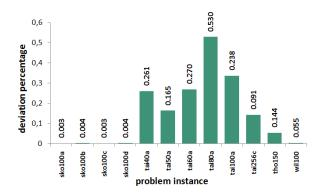


Figure 7: The deviation percentages of MSH-QAP algorithm for the solutions whose BKS are not found.

4.5. Overall Evaluation of the Algorithm

No Free Lunch Theorem (NFL) proposes that if a good performance is demonstrated by an algorithm on a certain class of problems, it will have a trade-off and the performance of the algorithm will decrease for other class of problems [26]. The (meta)-heuristic approaches can have high performances depending on the method they implement for the solution of a combinatorial optimization problem. However, due to the assertions of NFL theorem, they may not demonstrate the same performances when the domain and/or the structure of the problem is changed. From this perspective, applying many heuristics to the solution of a problem with parallel computation is a good idea where most probably one of them will have better performance than the others. With this idea, MSH-QAP algorithm proposes a framework that can import several heuristics into its population-based infrastructure and outperform a single heuristic.

The MSH-QAP algorithm is capable of combining several well-established (meta)-heuristics for the solution of the QAP. The same approach can also be applied for the other combinatorial optimization problems. The exploration process of MSH-QAP algorithm for different problem instances is more powerful than the (meta)-heuristic approaches. This is proved experimentally on a QAP benchmark with an overall deviation 0.014% for all the instances.

The MSH-QAP algorithm has several diversification and intensification techniques with respect to the given heuristics. This provides a more efficient use of the available computing power for the search. The intelligent parameter setting property of MSH-QAP algorithm is another advantage over the other heuristics and it has a significant

impact on the optimization of the problems [65][66]. The biggest advantage of modifying the parameters generally comes from increasing the number of iterations of the heuristics. As it might be expected, higher quality solutions are received by larger number of iterations that the heuristics use during the optimization process. However, it has been observed that the best success is achieved by using the most suitable heuristic for a given problem instance, and not by a better selection of parameters.

The parallel computation of the MSH-QAP with a dynamic load balancing is another big advantage the algorithm. Because within an era of multi-core processors, it is not wise not using several cores during the optimization. In our opinion, the parallelization of the state-of-the-art heuristic algorithm will be a new promising area for the researcher. This will either be performed on the instruction level of the computation or with coarse-grained parallel processes like our approach.

5. Conclusions and Future Work

In this study, we propose a novel parallel MultiStart Hyper-heuristic algorithm (MSH-QAP) on the grid for the solution of the QAP. MSH-QAP is the first proposed parallel hyper-heuristic algorithm in the literature for the solution of the QAP. The (meta)-heuristic approaches can have high performances depending on the method they implement for the solution of a combinatorial optimization problem. However, as the No Free Lunch (NFL) theorem suggests, they may not demonstrate the same performance when the domain and/or the structure of the problem is changed. At this point, we think that applying many heuristics to the same problem with parallel computation can be a good idea where most probably one of the proposed heuristics will have a better performance than others.

By using hyper-heuristics, we decide the right heuristic for a given QAP instance (because each instance can have a very different structure) and adaptively set the parameters of the heuristic. MSH-QAP algorithm makes use of the state-of-the-art (meta)-heuristics, Simulated Annealing (SA), Robust Tabu Search (RTS), Ant Colony Optimization-based (FAnt: Fast Ant System), and Breakout Local Search (BLS) that have been reported among the best performing algorithms for the solution of large QAP instances. The experiments are executed on a HPC with several processors by multistarting the heuristics. The proposed technique significantly increased the quality of the solutions on the problem instances of the QAPLIB benchmark. It is reported to obtain 122 of the problems exactly while producing only 0.013% average deviation (among the first three algorithms in the literature) from the best known results.

Larger problem instances of the QAP are still very challenging and demand more computation resources/techniques by diversified search techniques therefore, as future work we plan to add more low-level heuristics (BMA and GDA) and apply well-known machine learning techniques such as reinforcement learning and support vector machines. Furthermore, we plan to execute MSH-QAP on a more powerful Cloud computing environment with different scalable communication topologies that are more appropriate for larger number of processors up to tens of thousands.

Acknowledgment

We thank to our anonymous referees for their valuable support and comments that helped us improve our study significantly.

References

- [1] Koopmans, T.C. & Beckmann, M.J. (1957). Assignment problems and the location of economic activities, Econometrica, 25(1), 53-76.
- [2] Lstiburek, M., Stejskal, J., Misevicius, A., Korecky, J., & El-Kassaby, Y. A. (2015). Expansion of the minimum-inbreeding seed orchard design to operational scale. Tree Genetics & Genomes, 11(1), 1-8.
- [3] Burkard, R.E., Karisch, S.E., & Rendl, F. (1991). QAPLIB a quadratic assignment problem library, European Journal of Operational Research, 55(1), 115-119.
- [4] Steinberg, L. (1961). The backboard wiring problem: A placement algorithm, SIAM Review, 3(1), 37-50.
- [5] Rossin, D.F., Springer, M.C., & Klein, B.D. (1999). New complexity measures for the facility layout problem: An empirical study using traditional and neural network analysis, Computers and Industrial Engineering, 36(3), 585-602.
- [6] Pfister, G.F. (1998) In Search of Clusters (2nd Edition). Prentice Hall.
- [7] Dokeroglu, T. (2015). Hybrid teaching-learning-based optimization algorithms for the Quadratic Assignment Problem. Computers & Industrial Engineering, 85, 86-101.

- [8] Loiola, E. M., de Abreu, N. M. M., Boaventura-Netto, P. O., Hahn, P., & Querido, T. (2007). A survey for the quadratic assignment problem. European Journal of Operational Research, 176(2), 657-690.
- [9] Tseng, L. & Liang, S. (2005). A hybrid metaheuristic for the quadratic assignment problem, Computational Optimization and Applications, 34(1), 85-113.
- [10] Drezner, Z. (2005). The extended concentric tabu for the quadratic assignment problem, European Journal of Operational Research, 160(2), 416-422.
- [11] Fescioglu-Unver, N., & Kokar, M. M. (2011). Self controlling tabu search algorithm for the quadratic assignment problem. Computers & Industrial Engineering, 60(2), 310-319.
- [12] Misevičius, A. (2012). An implementation of the iterated tabu search algorithm for the quadratic assignment problem. OR spectrum, 34(3), 665-690.
- [13] Duman, E., Uysal, M., & Alkaya, A. F. (2012). Migrating Birds Optimization: A new metaheuristic approach and its performance on quadratic assignment problem. Information Sciences, 217, 65-77.
- [14] Taillard, E.D., (1998). FANT: Fast ant system, Istituto Dalle Molle Di Studi Sull Intelligenza Artificiale.
- [15] Taillard, E. D. (2002). Ant systems. Handbook of Applied Optimization, 130-137.
- [16] Benlic, U., & Hao, J. K. (2013). Breakout local search for the quadratic assignment problem. Applied Mathematics and Computation, 219(9), 4800-4815.
- [17] Malucelli, F. (2003). Quadratic assignment problems: solution methods and applications. PhD Thesis, Departimento di Informatica, Universita di Pisa, Italy.
- [18] Tosun, U., Dokeroglu, T., & Cosar, A. (2013). A New Robust Island Parallel Genetic Algorithm for the Quadratic Assignment Problem, International Journal of Production Research, 51(14), 4117-4133.
- [19] Connolly, D.T. (1990). An improved annealing scheme for the QAP, European Journal of Operational Research, 46(1), 93-100.
- [20] Dorigo, M., & Di Caro, G. (1999). Ant colony optimization: a new metaheuristic. In Evolutionary Computation, 1999. CEC 99. Proceedings of the 1999 Congress on (Vol. 2).
- [21] Gambardella, L.M. & Taillard, E.D., & Dorigo, M. (1999). Ant colonies for the quadratic assignment problem, Journal of the Operational Research Society, 50(2), 167-176.
- [22] Glover, F. (1990). Tabu searchpart II. ORSA Journal on computing, 2(1), 4-32.
- [23] Taillard, E. (1991). Robust taboo search for the quadratic assignment problem, Parallel Computing, 17(4-5), 443-455.
- [24] Cowling, P., Kendall, G., Soubeiga, E. (2000). A hyperheuristic approach for scheduling a sales summit. In: Selected Papers of the Third International Conference on the Practice And Theory of Automated Timetabling, PATAT, Konstanz, Germany, Lecture Notes in Computer Science, pp. 176-190.
- [25] Burke, E. K., Gendreau, M., Hyde, M., Kendall, G., Ochoa, G., zcan, E., & Qu, R. (2013). Hyper-heuristics: A survey of the state of the art. Journal of the Operational Research Society 64(12), 1695-1724.
- [26] Wolpert, D. H., & Macready, W. G. (1997). No free lunch theorems for optimization. Evolutionary Computation, IEEE Transactions on, 1(1), 67-82.
- [27] Holland, J. H. (1975). Adaptation in natural and artificial systems. The MIT Press.
- [28] Goldberg, D. (1989). Genetic algorithms in search, optimization and machine learning. New York: Addison-Wesley.
- [29] Battiti, R., and G. Tecchiolli. (1992). Parallel biased search for combinatorial optimization: Genetic algorithms and tabu. Microprocessors and Microsystems 16(7), 351-367.
- [30] Crainic, T.G. and Toulouse, M., (2003). Parallel strategies for metaheuristics. In: Handbook of metaheuristics. Dordrecht: Kluwer Academic, 475-513.
- [31] James, T., C. Rego, and F. Glover. (2009). A cooperative parallel tabu search algorithm for the QAP. European Journal of Operational Research 195(3), 810-826.
- [32] Burke, E.K., Hart, E., Kendall, G., Newall, J., Ross, P., Schulenburg, S. (2003). Hyper-heuristics: an emerging direction in modern search technology. In: Glover, F., Kochenberger, G. (eds.) Handbook of Metaheuristics, pp. 457-474. Kluwer.
- [33] Burke, E. K., Hyde, M., Kendall, G., Ochoa, G., Ozcan, E., & Woodward, J. R. (2010). A classification of hyper-heuristic approaches. In Handbook of metaheuristics (pp. 449-468). Springer US.
- [34] Calzon-Bousono, C. (1995). The hopfield neural network applied to the quadratic assignment problem, Neural Computing and Applications, 3(2), 64-72.
- [35] Ryser-Welch, P., & Miller, J. F. (2014). A review of hyper-heuristic frameworks. In Proceedings of the 50th anniversary convention of the AISB.
- [36] Borgulya, I. (2014). A Parallel Hyper-heuristic Approach for the Two-dimensional Rectangular Strip-packing Problem. CIT. Journal of Computing and Information Technology, 22(4), 251-265.
- [37] James, T., Rego, C., & Glover, F. (2005). Sequential and parallel path relinking algorithms for the quadratic assignment problem, IEEE Intelligent Systems, 20(4), 58-65.
- [38] James, T., Rego, C., & Glover, F. (2006). Multi-start tabu search and diversification strategies for the quadratic assignment problem, Working Paper, Virginia Tech.
- [39] James, T., Rego, C., & Glover, F. (2009). A cooperative parallel tabu search algorithm for the QAP, European Journal of Operational Research, 195(3), 810-826.
- [40] Wilhelm, M. R., & Ward, T. L. (1987). Solving quadratic assignment problems by simulated annealing. IIE transactions, 19(1), 107-119.
- [41] Kirkpatrick, S., Gelatt, C. D., & Vecchi, M. P. (1983). Optimization by simulated annealing. science, 220(4598), 671-680.
- [42] Chib, S., & Greenberg, E. (1995). Understanding the metropolis-hastings algorithm. The american statistician, 49(4), 327-335.
- [43] Hussin, M. S., & Sttzle, T. (2014). Tabu search vs. simulated annealing as a function of the size of quadratic assignment problem instances. Computers & operations research, 43, 286-291.
- [44] Novoa, C., Qasem, A., & Chaparala, A. (2015). A SIMD tabu search implementation for solving the quadratic assignment problem with GPU acceleration. In Proceedings of the 2015 XSEDE Conference: Scientific Advancements Enabled by Enhanced Cyberinfrastructure

(p. 13).

- [45] Ochoa, G., Hyde, M., Curtois, T., Vazquez-Rodriguez, J.A., Walker, J., Gendreau, M., Kendall, G., McCollum, B., Parkes, A.J., Petrovic, S. & Burke, E.K. (2012). "Hyflex: A benchmark framework for cross-domain heuristic search." Evolutionary Computation in Combinatorial Optimization. Springer Berlin Heidelberg, 136-147.
- [46] Burke, Edmund K., (2003). Graham Kendall, and Eric Soubeiga. "A tabu-search hyperheuristic for timetabling and rostering." Journal of Heuristics 9.6: 451-470.
- [47] Beyaz, M., Dokeroglu, T., & Cosar, A. (2015). Robust hyper-heuristic algorithms for the offline oriented/non-oriented 2D bin packing problems. Applied Soft Computing, 36, 236-245.
- [48] Benlic, U., & Hao, J. K. (2015). Memetic search for the quadratic assignment problem. Expert Systems with Applications, 42(1), 584-595.
- [49] Acan, A., & Unveren, A. (2015). A great deluge and tabu search hybrid with two-stage memory support for quadratic assignment problem. Applied Soft Computing, 36, 185-203.
- [50] Segura, C., Miranda, G., & Leon, C. (2011). Parallel hyperheuristics for the frequency assignment problem. Memetic Computing, 3(1), 33-49.
- [51] Jones, T., & Forrest, S. (1995). Fitness Distance Correlation as a Measure of Problem Difficulty for Genetic Algorithms. In ICGA 95, 184-192).
- [52] Grefenstette, J. J. (1986). Optimization of control parameters for genetic algorithms. Systems, Man and Cybernetics, IEEE Transactions on, 16(1), 122-128.
- [53] Tayarani-N, M. H., & Prugel-Bennett, A. (2014). On the landscape of combinatorial optimization problems. Evolutionary Computation, IEEE Transactions on, 18(3), 420-434.
- [54] Tayarani-N, M. H., & Prugel-Bennett, A. (2012). Quadratic assignment problem: a landscape analysis. Evolutionary Intelligence, 1-20.
- [55] Merz, P., & Freisleben, B. (2000). Fitness landscape analysis and memetic algorithms for the quadratic assignment problem. Evolutionary Computation, IEEE Transactions on, 4(4), 337-352.
- [56] Stützle, T. (2006) Iterated local search for the quadratic assignment problem. European Journal of Operational Research, 174(3), 1519-1539.
- [57] Kumar, V. (2002). Introduction to Parallel Computing. Addison-Wesley.
- [58] Burke, E. K., McCollum, B., Meisels, A., Petrovic, S., & Qu, R. (2007). A graph-based hyper-heuristic for educational timetabling problems. European Journal of Operational Research, 176(1), 177-192.
- [59] Pappa, G. L., Ochoa, G., Hyde, M. R., Freitas, A. A., Woodward, J., & Swan, J. (2014). Contrasting meta-learning and hyper-heuristic research: the role of evolutionary algorithms. Genetic Programming and Evolvable Machines, 15(1), 3-35.
- [60] Tosun, U. (2015). On the performance of parallel hybrid algorithms for the solution of the quadratic assignment problem. Engineering Applications of Artificial Intelligence, 39, 267-278.
- [61] Maashi, M., Ozcan, E., & Kendall, G. (2014). A multi-objective hyper-heuristic based on choice function. Expert Systems with Applications, 41(9), 4475-4493.
- [62] Koohestani, B., & Poli, R. (2014). Evolving an Improved Algorithm for Envelope Reduction Using a Hyper-Heuristic Approach. Evolutionary Computation, IEEE Transactions on, 18(4), 543-558.
- [63] Yang, C., Peng, S., Jiang, B., Wang, L., & Li, R. (2014). Hyper-heuristic genetic algorithm for solving frequency assignment problem in TD-SCDMA. In Proceedings of the 2014 conference companion on Genetic and evolutionary computation companion (1231-1238).
- [64] Sim, K., Hart, E., & Paechter, B. (2015). A lifelong learning hyper-heuristic method for bin packing. Evolutionary computation, 23(1), 37-67.
- [65] Shi, Y., & Eberhart, R. C. (1998). Parameter selection in particle swarm optimization. In Evolutionary programming VII (591-600). Springer Berlin Heidelberg.
- [66] Lobo, F. G., Lima, C. F., & Michalewicz, Z. (2007). Parameter setting in evolutionary algorithms (Vol. 54). Springer Science & Business Media.
- [67] Salcedo-Sanz, S., Matias-Roman, J. M., Jimenez-Fernandez, S., Portilla-Figueras, A., & Cuadra, L. (2014). An evolutionary-based hyperheuristic approach for the Jawbreaker puzzle. Applied intelligence, 40(3), 404-414.
- [68] Topcuoglu, H. R., Ucar, A., & Altin, L. (2014). A hyper-heuristic based framework for dynamic optimization problems. Applied Soft Computing, 19, 236-251.